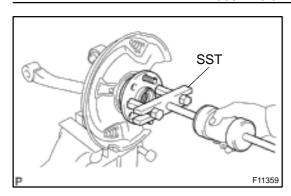
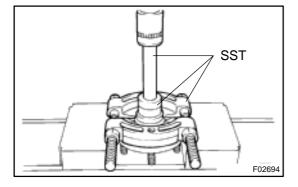
SA1T2-01



DISASSEMBLY

I. REMOVE AXLE HUB

(a) Using SST, remove the axle hub. SST 09520-00031 (09520-00040, 09521-00010, 09521-00020)



(b) Using SST and a press, remove the inner race (outside) from the axle hub.

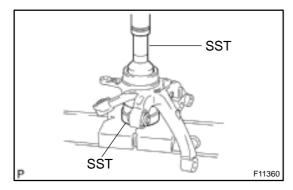
SST 09950-00020, 09950-60010 (09951-00380), 09950-70010 (09951-07150)

2. REMOVE DUST COVER

Remove the 3 bolts and dust cover.

3. REMOVE BEARING FROM AXLE CARRIER

- (a) Using snap ring pliers, remove the snap ring.
- (b) Place the inner race on the outside of the bearing.



(c) Using SST and a press, remove the bearing. SST 09310–35010, 09527–17011

2000 MR2 (RM760U)

Author: Date: 905